

# **TensionLite Plus 3D Mural Wall Options**



#### **PICK YOUR BACKWALL**

First, choose from TensionLite Plus 10' & 20' backwalls available in Straight, Horizontal Curved, Vertical Curved and Serpentine Curved (20' only) configurations. Then accessorize to add functionality, shelving and areas for more messaging.



Slip-over graphic with zipper at bottom.

## **Six 3D Backwall Options**



### **Option 1**

Pillowcase fabric graphic



#### **Option 2**

Three 20"w shelves and top and bottom printed infill panels



## Option 3

-L or R\*

Choice of right-hand or left-hand arm tables, no table, top and bottom printed infill panels; fits a medium sized monitor\*



**Option 4** 

Features a 36"w table top, top and bottom velcro applied printed fabric graphics and hardware mounts for a medium sized monitor\*



**Option 6** 

Features a 20"w shelf and top and bottom printed infill panels



#### **Option 7**

Two 30"w shelves and a 36"w fabric counter adds space for small products to be displayed with style



Dptional upgrade
LumaBrite
200light



Optional upgrade
SlimLine
LEDlight






\*Monitors not included.



# **TensionLite Plus**

- Tube frames assemble w/ snap buttons
- · Lights attach to the frame
- LED light curtain
- Pillowcase fabric graphic slips over frame
- Ships in OCE case



Set up the frame

Add the LED curtain lights

Slip on the fabric graphic

illuminated LED light curtain



TensionLite Plus 5' Backlit Design



TensionLite Plus10' Backlit Design









# **TensionLite Plus Mural Walls**

#### CHOOSE THE BACKWALL SHAPE AND SIZE THEN ADD OPTIONS

- Easy-to-assemble tube frames with snap button connectors



**HORIZONTAL CURVED** 

8', 10', 20' wide



Horizontal curved top view



#### **WAVE SHAPE WALL**

8', 10', 20' wide



