








<sup>\*</sup> Monitors not included.

Eye catching geometric and 3D curved shape walls. Space saving floor plans!

Standoutwith unique styling features!










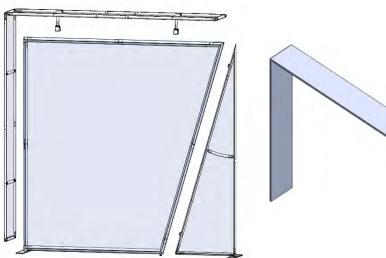
<sup>\*</sup> Monitors not included.

# **DesignerLine Lite Assembly Design 8**





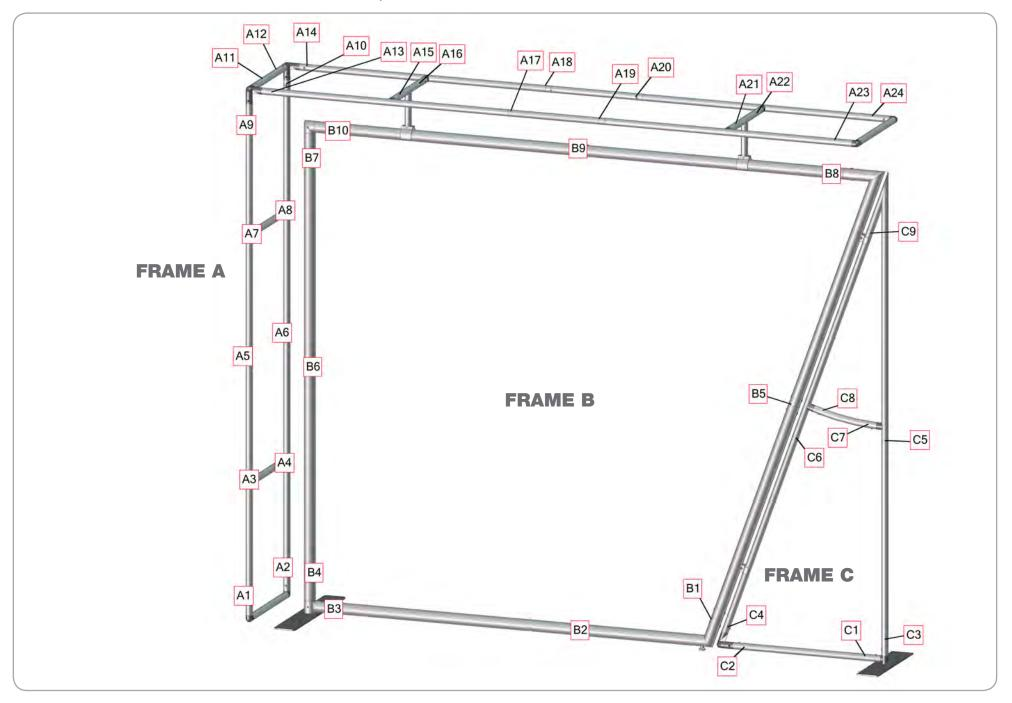
Included In Your Design



Graphics and Hardware

### **Assemble the Frames**

Frames are labeled A, B and C and labeled in sequential order



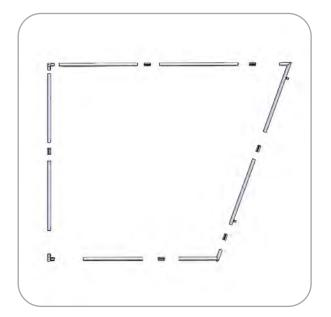
# **DesignerLine Lite Assembly**

#### **Step by Step**

#### Step 1.

Join the sequentially labeled tubes for each of three frames





#### Step 2.

Slip the pillow case graphic over the frame and zipper at the bottom.





#### Step 3.

Attach the foot to the bottom of the frame.





# **Assemble the Canopy Frame**

DesignerLine Lite Monitor Stand Assembly

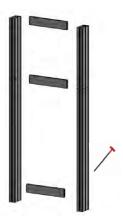
Step 1.

Connect each two piece vertical



#### Step 2.

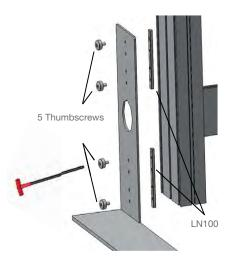
Connect the two sides with three horizontal bars



#### Step 3.

Attach the feet with Thumbscrews

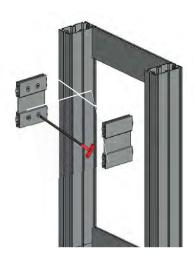




#### Step 4.

Use the built-in lock connector to attach the brackets to the verticals





#### Step 5.

Slip the pillowcase fabric graphic over the frame and zipper it up on the back

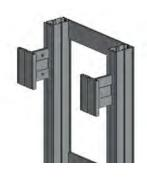


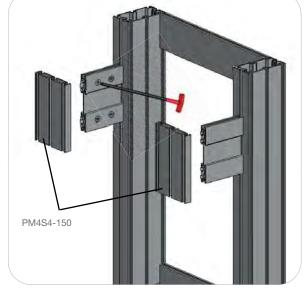
## **Monitor Stand Assembly**

(continued)

#### Step 6.

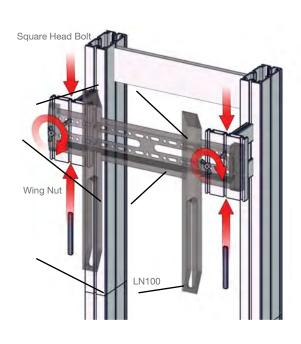
Use the built-in lock connectors to attach the monitor brackets





#### Step 7.

Place the monitor stand up against the back of the display so the brackets come through the provided holes.
Attach the actual monitor bracket with wing nuts



Step 8.

Setup is complete.



- Unique stylistic features and shapes.
- Zipper pillowcase fabric graphics.
- Aluminum tube frames feature snap-buttons
- Portable and easy to assemble.
- Pack in portable, wheeled transit cases.



Design 01\*



Design 05



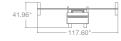


Design 03





Design 06\*









- Unique stylistic features and shapes
- Zipper, pillowcase fabric graphics
- Aluminum tube frames feature snap-buttons
- Pack in portable, wheeled cases
- Portable and easy to assemble







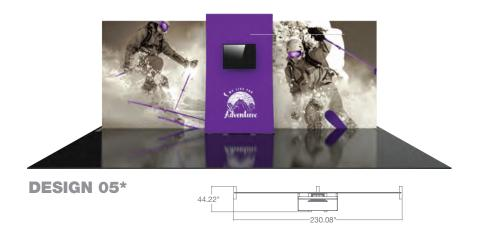
36.32"



- Unique stylistic features and shapes
- Zipper, pillowcase fabric graphics
- Aluminum tube frames feature snap-buttons
- Pack in portable, wheeled cases
- Portable and easy to assemble













\* Monitor not included.

Designerline Lite displays are made in North America, come with portable cases and a limited lifetime hardware warranty.



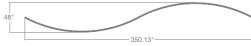




**DESIGN 5 - Three 10' Straight** 













\* Monitors not included.

DesignerLine F Serices displays are made in North America, come with portable cases and a limited lifetime hardware warranty.