TensionLIte Plus Custom 20ft. Modular Exhibit Series 5 Design 5.

Frame 03 Concave w/ Rounded Left Corner

#### **TEMPLATE @ 1/2 SIZE**

Total graphic area: 40.5"w X 99.5"h Total finished area: 36.5"w X 95.5"h

Please be sure to include the 2" bleed around the perimeter (note trim & stitch locations on template). DO NOT design any critical elements (text, logos, etc.) within 2" of the edge.

# General Art Guidelines:

– CMYK Color Mode

 All Solid Coated Pantone colors should be called out in the art as spot colors

Embed all images and support files

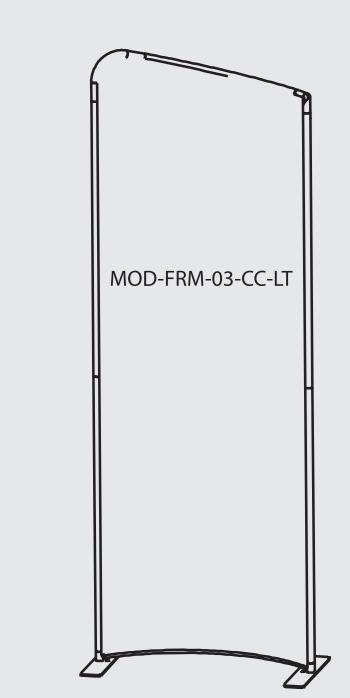
Resolution must be 200-240 ppi
@ 1/2 size, 100-120 at full size

All fonts must be created to outlines

Do not scale artboard

Background color/images must
 bleed to the edge of artboard

 Do not use spot colors from template in your artwork as they will not print



TensionLIte Plus Custom 20ft. Modular Exhibit Series 5 Design 5.

#### **TEMPLATE @ 1/2 SIZE**

Total graphic area: 70.25"w X 100.25"h Total finished area: 66.25"w X 96.25"h

Please be sure to include the 2" bleed around the perimeter (note trim & stitch locations on template). DO NOT design any critical elements (text, logos, etc.) within 2" of the edge.

## General Art Guidelines:

– CMYK Color Mode

 All Solid Coated Pantone colors should be called out in the art as spot colors

– Embed all images and support files– Resolution must be 200-240 ppi

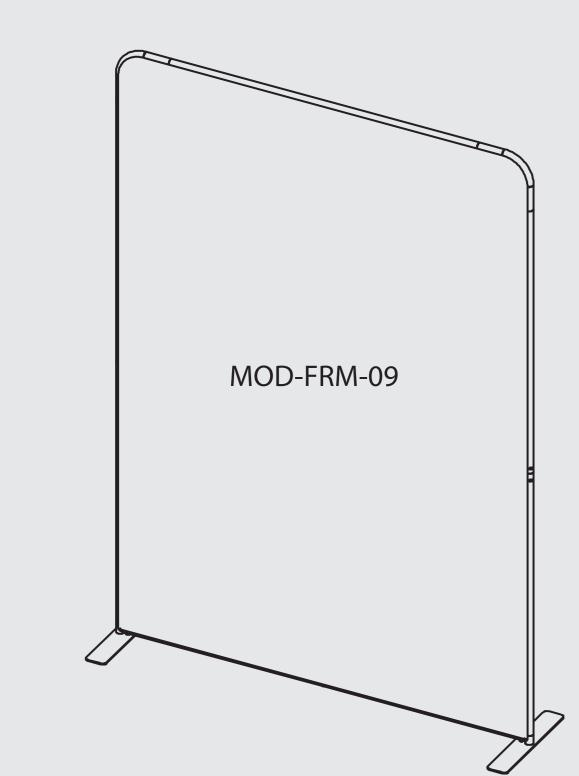
@ 1/2 size, 100-120 at full size

All fonts must be created to outlines

Do not scale artboard

 Background color/images must bleed to the edge of artboard

 Do not use spot colors from template in your artwork as they will not print



TensionLIte Plus Custom 20ft. Modular Exhibit Series 5 Design 5.

TEMPLATE @ 1/2 SIZE

Total graphic area: 55.5"w X 99.25"h Total finished area: 51.5"w X 95.25"h

Please be sure to include the 2" bleed around the perimeter (note trim & stitch locations on template). DO NOT design any critical elements (text, logos, etc.) within 2" of the edge.

#### General Art Guidelines:

– CMYK Color Mode

 All Solid Coated Pantone colors should be called out in the art as spot colors

Embed all images and support files

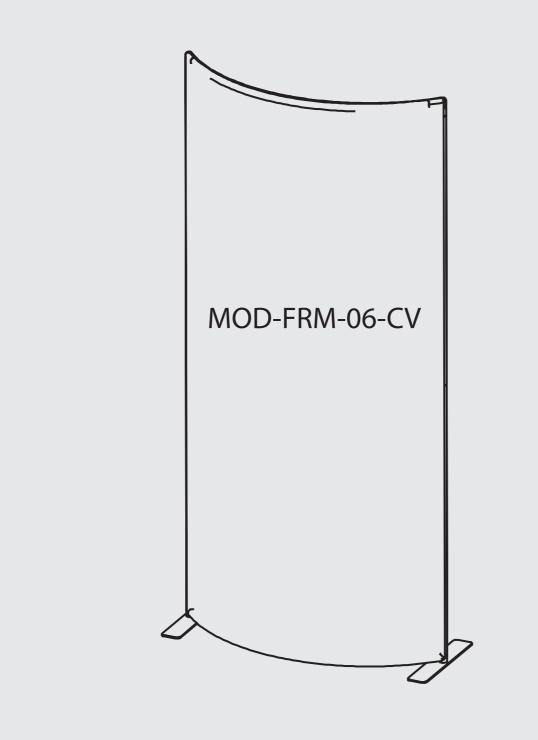
Resolution must be 200-240 ppi
@ 1/2 size, 100-120 at full size

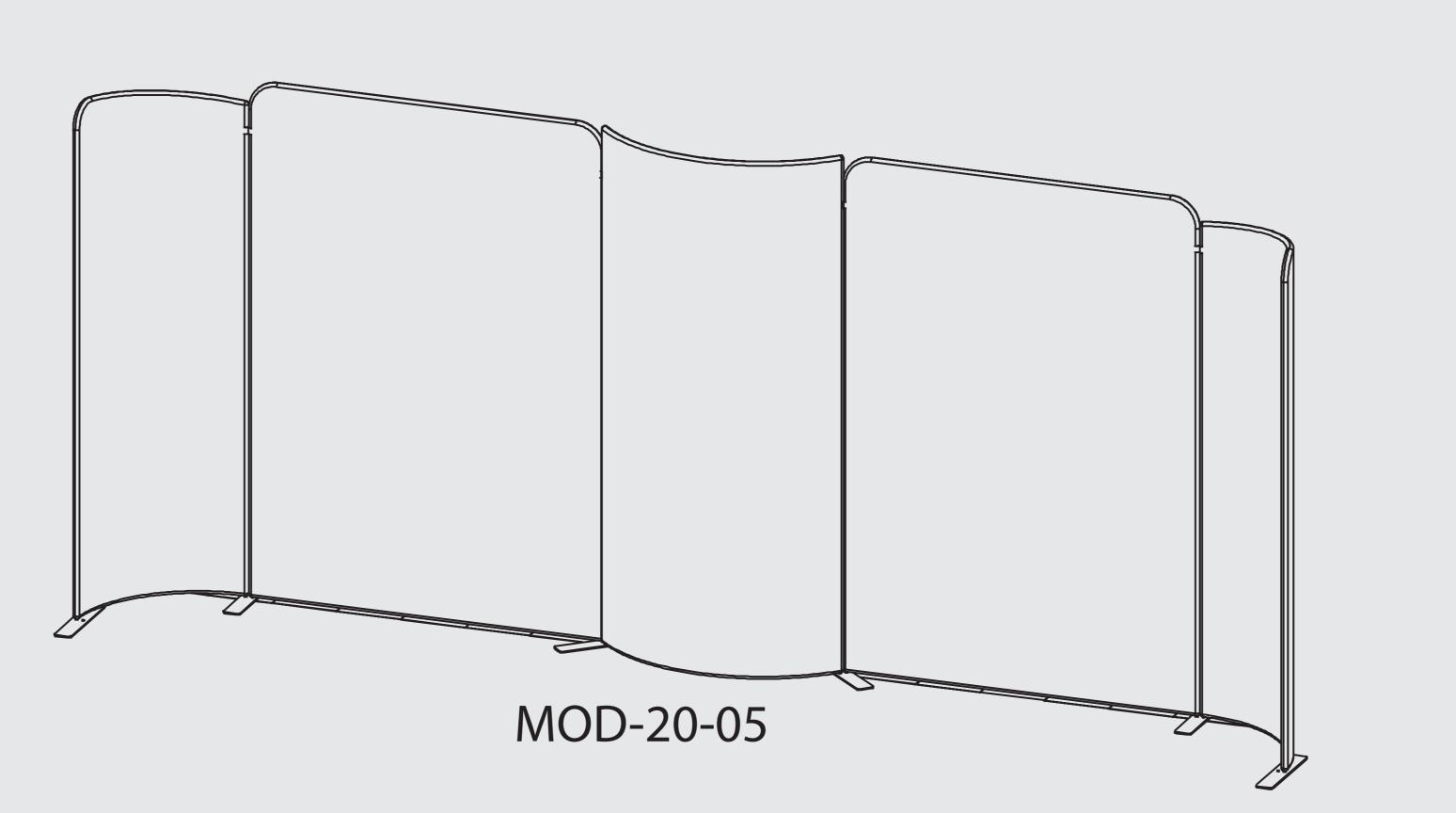
All fonts must be created to outlines

Do not scale artboard

 Background color/images must bleed to the edge of artboard

 Do not use spot colors from template in your artwork as they will not print





TensionLIte Plus Custom 20ft. Modular Exhibit Series 5 Design 5.

**TEMPLATE @ 1/2 SIZE** 

Total graphic area: 70.25"w X 100.25"h Total finished area: 66.25"w X 96.25"h

Please be sure to include the 2" bleed around the perimeter (note trim & stitch locations on template). DO NOT design any critical elements (text, logos, etc.) within 2" of the edge.

## General Art Guidelines:

– CMYK Color Mode

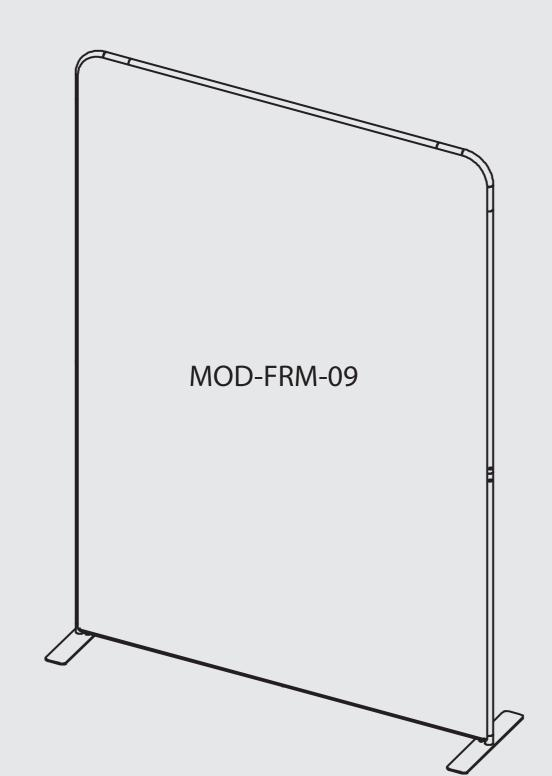
- All Solid Coated Pantone colors should be called out in the art as spot colors
- Embed all images and support files
- Resolution must be 200-240 ppi
- @ 1/2 size, 100-120 at full size

All fonts must be created to outlines

Do not scale artboard

 Background color/images must bleed to the edge of artboard

Do not use spot colors from template in your artwork as they will not print



20' Modulate Kit 05: Frame 04 Concave w/ Rounded Right Corner

TEMPLATE @ 1/2 SIZE

Total graphic area: 40.5"w X 99.5"h

Total finished area: 36.5"w X 95.5"h

Please be sure to include the 2" bleed around the perimeter (note trim & stitch locations on template). DO NOT design any critical elements (text, logos, etc.) within 2" of the edge.

### General Art Guidelines:

– CMYK Color Mode

- All Solid Coated Pantone colors should be called out in the art as spot colors
- Embed all images and support files
- Resolution must be 200-240 ppi
  @ 1/2 size, 100-120 at full size
- All fonts must be created to outlines

Do not scale artboard

 Background color/images must bleed to the edge of artboard

Do not use spot colors from template in your artwork as they will not print

